

INTRODUCTION



MILOS stands for:

MicroLearning Open Science.



Microlearning : Short training sessions

Each lesson and activity lasts from 30 seconds to 2 minutes.




Mobile learning

All the content is accessible from computers and mobile devices (Smartphones and tablets).



TOPICS COVERED



MILOS is a Prototype

We created modules to evaluate the potential of the project.



Two themes are covered

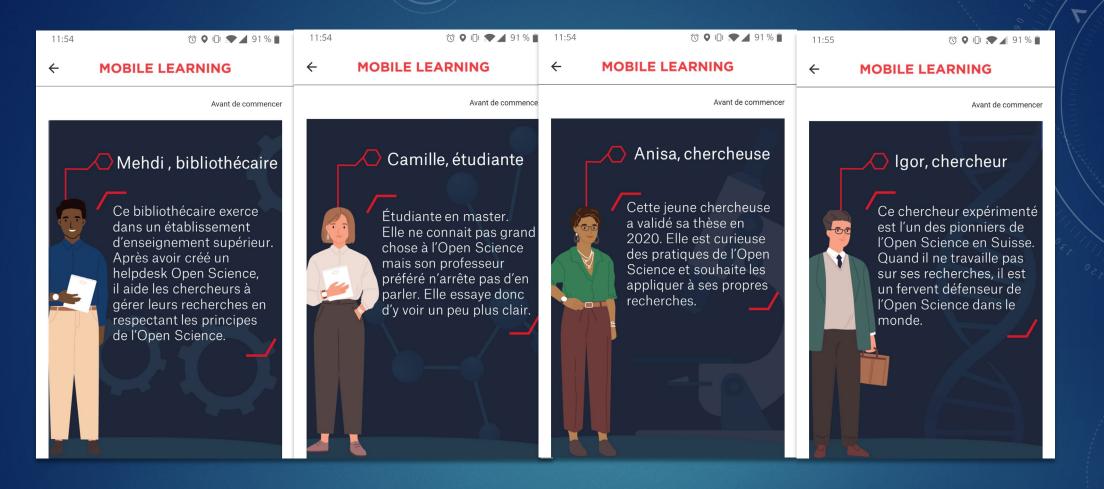
The basics of Open Science
Open Research Data

GOALS

Explain the basic principles of Open Science to a non-expert audience.

Evaluate the effectiveness of microlearning to explain complex concepts to an informed audience





LEARNING FORMATS: PERSONAS

WE CREATED PERSONAS FOR PARTICIPANTS TO IDENTIFY THEMSELVES.

A VARIETY OF LEARNING FORMATS

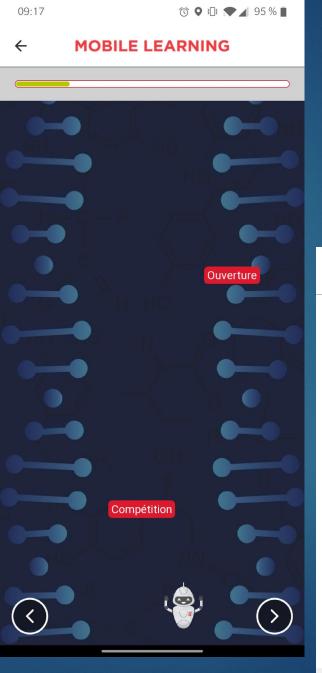
- Podcasts, infographics,
 Flash cards,
 gamification, etc.
- We offer a large variety of learning formats.





LEARNING FORMATS: GAMIFICATION & QUIZ

- SMALL GAMES HAVE BEEN CREATED TO FACILITATE LEARNING.
- QUIZZES ARE PEDAGOGICAL TOOLS AND HELP PARTICIPANTS TO LEARN













F comme Findable c'est-à-dire Trouvable : la première chose à mettre en place pour que des données soient réutilisables est de les rendre faciles à trouver, tant pour les humains que pour les ordinateurs. L'identification automatique et fiable d'ensembles de données se fait grâce à l'utilisation d'identifiants pérennes (PID) et de métadonnées.

2/6



THE SURVEY



Our survey

From September 1st to 30th we opened the prototype and launched a survey.



50 test takers

Mainly information science professionnals.

POSITIVE FEEDBACKS



95.7% of participants liked the prototype.



82,6% think the training could be useful.



100% of participants found the information clear.

ROOM FOR IMPROVEMENT

- Level of training
 - Create a microlearning for beginners and one for experts.

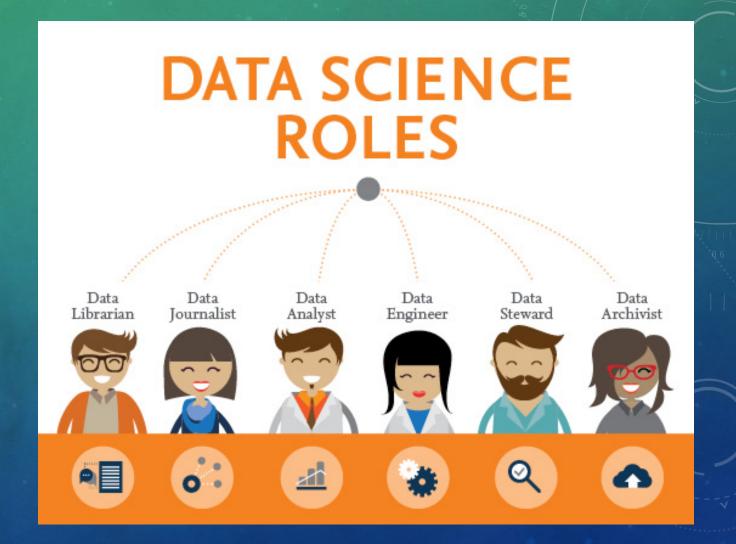
- « Learn more » button
 - Enable participants to learn more about specific topics.

- Improved design
 - Create custom design and activities.





TARGET AUDIENCE



BASIC MODULES

- I. Introduction
- II. Long Time Archival
- III. Re-use // Access and Repositories
- IV. Publication and Services



Illustration by Jørgen Stamp digitalbevaring.dk CC BY 2.5 Denmark

ADVANCED MODULES



VI. Formats, Software, Migration and Archiving

VII. Scientific Editions (TEI)

VIII. Tools (to support Humanities)



TRAIN-THE-TRAINER MODULE

IX. Train the trainer workshop



1 day workshop - repeated several times (on a national and international level)

Research Data Literacy. In: ECIL 2013, p. 134-140.

Training trainers for research data literacy: a content- and method-oriented approach. In: *ECIL 2017. p.* 139-147.

E-LEARNING MODULE USING THE E-CLASS REFERENCE MODEL

 $\mathbf{E} = \mathbf{Explain}$

C = Clarify

L = Look

A = Act

S = Share

S = Self Evaluate/Submit

Gerson, E. (2000): E-CLASS: Creating a Guide to Online Course Development For Distance Learning Faculty.

http://www.westga.edu/~distance/ojdla/winter34/gerson34.html

ECLASS - The pedagogical concept behind eLML: http://www.elml.ch/website/en/html/about_concept.html

Jonin ist Mitarbeiter des Langzeitarchivs einer schweizerischen Universitätsbibliothek. Die Direktion seiner Bibliothek hat das Thema Forschungsdatenmanagement im Strategieplan 2020 verankert und die Abteilung, in der Jonin arbeitet, damit beauftragt, ein Konzept für die Langzeitarchivierung von Forschungsdaten zu erstellen. Zeitnah soll Jonin dem Rektorat in einem Vortrag die Grundlagen des Forschungsdatenmanagements näher bringen.

Scenarios and Essentials

LESSONS LEARNED

- Successful training depends on many parameters:
 - Teacher
 - Audience
 - Language
 - Space
- Overall satisfaction almost impossible to achieve!

LESSONS LEARNED

- Docendo discimus.
- Reduction is essential.

